Integrating Water Quality Protection into **Grazing Management Plans**

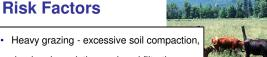


Some Principles



- Maintain hydrologic function and filtering capacity of uplands and riparian areas.
- Manage grazing in or near riparian and runoff generation areas.
- Think tool box not silver bullet.

Risk Factors







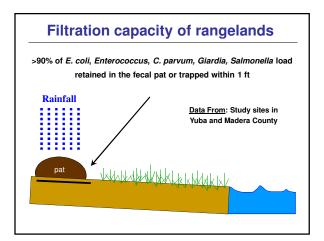
- Grazing during periods of runoff.
- Fecal deposition in areas of high runoff.

riparian degradation, reduced filtration. Livestock allowed frequent contact with

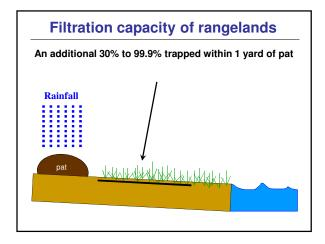





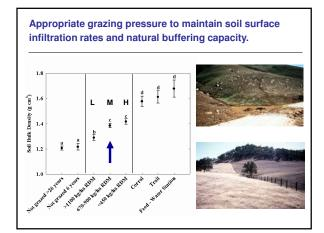










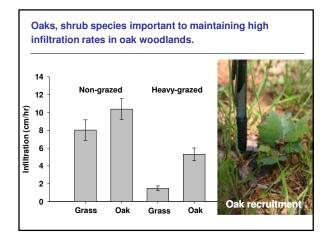




Stream Water Quality from Rangeland Watersheds at SFREC

Grazing Management	Sediment mg/L	Nitrate mg/L	<i>E. Coli</i> cfu/100ml
No Grazing	1.5	0.1	310
Moderate Grazing	6.5	0.4	425
Heavy Grazing	24.0	0.8	1250
WQ Standard	NA	10	126

-	

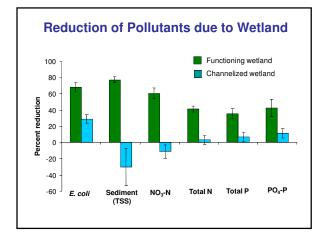









Channelized Wetland





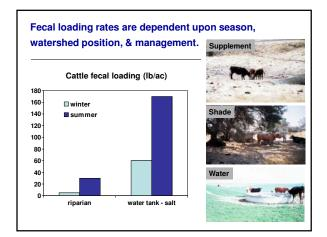









5



Do you know where your supplement is?

- Move existing supplement and water sites away from streams.
- Evaluate trails leading to and
 - from existing and proposed sites do they link site to
 - stream during storms?

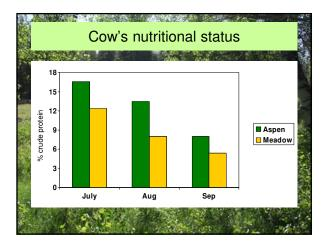




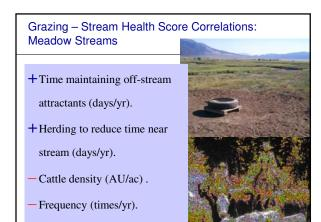












Fencing to manage grazing along streams.

- Exclusionary buffers, vegetation management for weeds, fuels, N uptake, etc.
- Riparian pastures, integrate into rotational grazing program based on timing,

intensity, frequency of use.



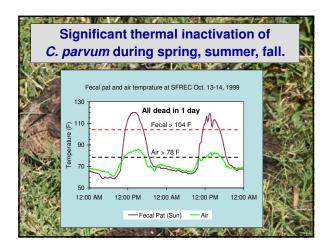


Fencing to manage grazing along streams.

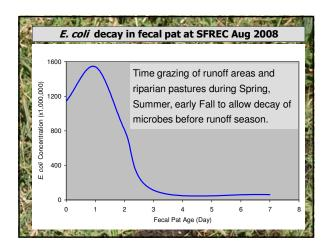
- Reduce time spent in and
- near water difficult during dry season without fencing.
- Control time of use near stream.
- Control intensity of use near stream.
- May not be needed.













Example – putting the pieces together

- Warner Ranch
- Drinking water for Vista, CA
- Owned by Vista Irrigation
 District
- Evaluated grazing plan leased for dairy replacement heifers.



