
2007 Amador County



Agricultural Crop «L Livestock Report

The 2007 Crop report is dedicated to Robert "Bob" Farnham who passed away December 2007. Bob started working for the Agriculture Department at the age of 20 and dedicated 42 years of service to the people of Amador County until his retirement in November 2006. Bob had a vast knowledge of weeds and weed control and was always more comfortable in the field than behind a desk.

DEPARTMENT OF AGRICULTURE / WEIGHTS AND MEASURES





April 29, 2008

A.G. Kawamura, Secretary
California Department of Food and Agriculture
And
The Honorable Board of Supervisors
County of Amador

In accordance with Section 2279 and 2272 of the California Food and Agricultural Code, I am pleased to present the 2007 Crop and Livestock Report of Agricultural Production and Report of Sustainable Agriculture in Amador County.

The total gross valuation for all agricultural commodities produced in 2007 was \$33,075,168. This represents an increase of 1.59% for the 2006 gross production values. This overall increase was due to an increase in timber production demands.

These production values only partially reflect the overall measure of the economic impact agriculture has on the local economy. Processing, transporting, marketing and other farm-related services significantly multiply the value agriculture has to Amador County.

It must be emphasized that this report deals with gross values of production only and does not attempt to reflect net farm income.

I would like to thank all the individuals, producers, processors, government agencies and others whose cooperation and assistance contributed in preparing this report. My sincerest thanks and appreciation must also be extended to the Amador County Department of Agriculture staff for their efforts in compiling and finalizing this report.

Respectfully submitted,

Michael E. Boitano

Agricultural Commissioner/Sealer

AMADOR COUNTY

BOARD OF SUPERVISORS

RICHARD M. FORSTER, CHAIRMAN	DISTRICT	II
RICH F. ESCAMILLA	DISTRICT	I
THEODORE F. NOVELLI	DISTRICT	III
LOUIS D. BOITANO	DISTRICT	IV
BRIAN ONETO	DISTRICT	V

DEPARTMENT OF AGRICULTURE

AGRICULTURAL COMMISSIONER SEALER OF WEIGHTS AND MEASURES

MICHAEL E. BOITANO

DEPUTY AGRICULTURAL COMMISSIONER DEPUTY SEALER OF WEIGHTS AND MEASURES

PATRICIA M. LESKY

AGRICULTURAL AND STANDARDS INSPECTORS

BARRY P. CLARK CARRIE R. BASSETT

AGRICULTURAL TECHNICIANS

RICHARD A. MELINE MARTY L. SCHAFER

MOSQUITO VECTOR CONTROL TECHNICIAN

MATTHEW D. BLANKENSHIP

ADMINISTRATIVE SECRETARY

CAROLYN M. SCALABRINO

FRUIT AND NUT CROPS

	YEAR	HARVESTED ACRES	PROD. / ACRE	TOTAL UNITS	PRICE / UNIT	TOTAL VALUE
	2007	3697	3.4	12570	\$1,057	\$13,286,279
*WINE GRAPES	2006	3701	3.68	13620	\$1,080	\$14,709,254
	2007	348	0.41	143	\$1,441	\$205,602
WALNUTS	2006	438	0.49	215	\$1,060	\$227,497
	2007	22.75				\$698,187
**MISC	2006	25.25				\$547,369
	2007					\$14,190,067
TOTALS	2006					\$15,484,120

^{*} Weighted Average Determination

FIELD CROPS

	YEAR	HARVESTED ACRES	PROD. / ACRE	TOTAL UNITS	PRICE/ UNIT	TOTAL VALUE
HAY,	2007	379	6.7	2539	\$145	\$368,199
ALFALFA	2006	481	5.2	2501	\$123	\$307,648
*HAY,	2007	1287				\$349,385
GRAIN	2006	984				\$229,399
**HAY,	2007	176				\$41,492
OTHER	2006	160				\$52,140
PASTURE	2007	1545			\$110	\$169,950
IRRIGATED	2006	1545			\$90	\$139,050
PASTURE	2007	156801			\$16	\$2,508,816
& RANGE	2006	156801			\$16	\$2,508,816
***MISC.	2007	182				\$140,673
CROPS	2006	104.5				\$64,865
TOTALS	2007					\$3,578,515
TOTALS	2006					\$3,301,917

^{*} Wheat, Oats

^{**} Tomatoes, Olive Oil, Cucumbers, Apples, Kiwis

^{**} Dry Land Hay
*** Sudan Grass, Corn (Reported Pumpkins in other category)

LIVESTOCK AND POULTRY

	YEAR	NUMBER OF HEAD	WEIGHT (CWT)	PRICE/ UNIT	TOTAL VALUE
CATTLE &	2007	15000	97500	\$94	\$9,135,750
CALVES	2006	16000	104000	\$89	\$9,287,200
HOGS &	2007	275	660	\$49	\$32,208
PIGS	2006	325	780	\$48	\$37,362
SHEEP &	2007	1500	1800	\$91	\$162,900
LAMBS	2006	1500	1800	\$84	\$151,200
MEAT	2007	275	412.5	\$400	\$110,000
GOATS (Breeding)	2006	300	450	\$400	\$120,000
MEAT	2007	1200	1200	\$165	\$198,000
GOATS	2006	800	800	\$100	\$80,000
*MISC.	2007				\$635,250
WIISC.	2006				\$824,500
TOTALS	2007				\$10,274,108
TOTALS	2006				\$10,500,262

^{*} Milk Goats, Rabbits, Game Birds, Fish, Worms, Poultry

LIVESTOCK AND POULTRY PRODUCTS	YEAR	TOTAL VALUE
WOOL, MOHAIR	2007	\$19,105
AND APIARY PRODUCTS	2006	\$20,105

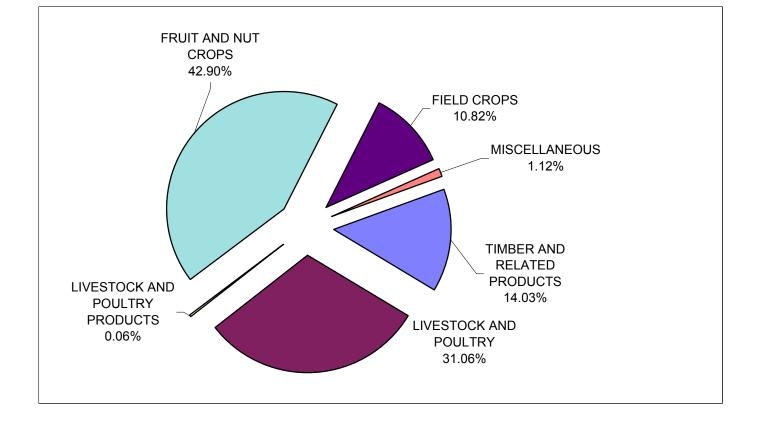
MISCELLANEOUS

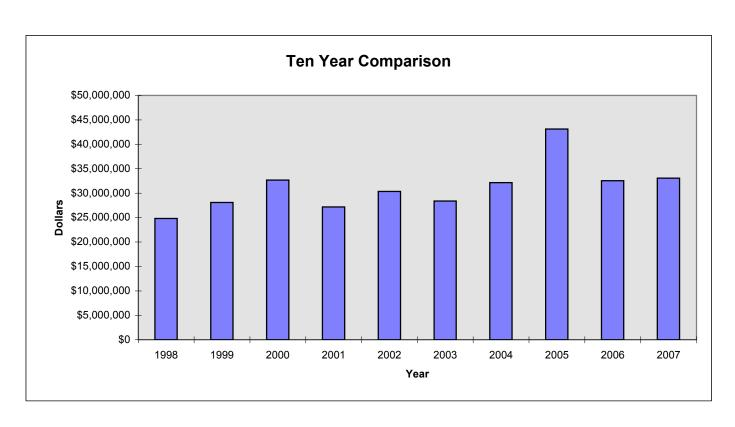
	YEAR	TOTAL VALUE
*FRESH VEGETABLES	2007	\$178,800
TRESTIVEGETABLES	2006	\$163,800
NURSERY STOCK	2007	\$192,500
NORSERT STOCK	2006	\$287,100
TOTALS	2007	\$371,300
TOTALS	2006	\$450,900

^{*} Farmers Market, Melons, Pumpkins

TIMBER AND RELATED PRODUCTS

YEAR	HARVESTED BOARD FEET	TOTAL VALUE
2007	18,297 MBF	\$4,642,074
2006	27,274 MBF	\$2,800,259





RECAPITULATION			
	2006	2007	
TIMBER AND RELATED PRODUCTS	\$2,800,259	\$4,642,074	
LIVESTOCK AND POULTRY	\$10,500,262	\$10,274,108	
FRUIT AND NUT CROPS	\$15,484,120	\$14,190,067	
FIELD CROPS	\$3,301,917	\$3,578,515	
MISCELLANEOUS	\$450,900	\$371,300	
LIVESTOCK AND POULTRY PRODUCTS	\$20,105	\$19,105	
GRAND TOTAL	\$32,557,563	\$33,075,168	

STATISTICS			
TOTAL LAND AREA	363500	acres	
WILLIAMSON ACT LAND	93949	acres	
EL DORADO NATIONAL FOREST	78079	acres	
BLM LAND	9191	acres	
TIMBER PRESERVE LAND	27485	acres	
PASTURE AND RANGELAND	156801	acres	
LAND IN FARMS	218000	acres	
FARMS IN COUNTY	376		

TOTAL FOR THE PAST TEN YEARS			
1998	\$24,825,576	2003	\$28,391,406
1999	\$24,825,576	2004	\$32,144,132
2000	\$28,087,630	2005	\$43,127,023
2001	\$32,673,726	2006	\$32,557,563
2002	\$27,168,458	2007	\$33,075,168

SUSTAINABLE AGRICULTURAL REPORT

	BIOLOGICAL CONTROL PROGRA	AMS
PEST	AGENT/MECHANISM	PROGRAM
KLAMATH WEED	KLAMATH WEED BEETLE	COUNTY WIDE
ITALIAN THISTLE	SEEDHEAD WEEVIL	COUNTY WIDE
PUNCTURE VINE	STEM & SEED WEEVIL	COUNTY WIDE
ASH WHITE FLY	ENCARSIA WASP	COUNTY WIDE
YELLOW STARTHISTLE	BANGASTERNUS ORIENTALIS	COUNTY WIDE
YELLOW STARTHISTLE	EUSTENOPUS VILLOSUS	COUNTY WIDE
YELLOW STARTHISTLE	LARINUS CURTUS WEEVIL	COUNTY WIDE
YELLOW STARTHISTLE	YELLOW STARTHISTLE GALL FLY	COUNTY WIDE
YELLOW STARTHISTLE	YELLOW STARTHISTLE RUST	4 SITES

PEST PREVENTION ACTIVITIES				
PEST ERADICATION				
SKELETON WEED	CHEMICAL	60 SITES		
DIFFUSE KNAPWEED	HAND PULLED	2 SITES		
SPOTTED KNAPWEED	HAND PULLED	3 SITE		
PERENNIAL PEPPERWEED	CHEMICAL / HAND PULLED	7 SITES		
OBLONG SPURGE	CHEMICAL	50 SITES		

PEST EXCLUSION			
TYPE	SHIPMENTS INSPECTED	REJECTIONS	
TRUCKS	28	0	
GYPSY MOTH	2	0	
GLASSY-WINGED SHARPSHOOTER	114	0	

PEST DETECTION			
INSECT TRAPPING PROGRAM			
TYPE OF TRAP	NUMBER OF TRAPS		
GYPSY MOTH	151		
MEDITERRANEAN FRUIT FLY	33		
JAPANESE BEETLE	25		
ORIENTAL FRUIT FLY	11		
MELON FRUIT FLY	11		
LIGHT BROWN APPLE MOTH	33		
GLASSY-WINGED SHARPSHOOTER	90		

CERTIFIED FARMERS MARKETS			
NUMBER OF MARKETS	NUMBER OF VENDERS		
3	25		

ORGANIC FARMING STATISTICS		
TYPE OF FARM	NUMBER OF FARMS	
VEGETABLES	4	
WINE GRAPES	4	