
## **U.C. COOPERATIVE EXTENSION**

## SAMPLE COST TO ESTABLISH AND PRODUCE

# BERMUDAGRASS HAY



### **HAY PRODUCTION**

## **IMPERIAL COUNTY – 2004**

Prepared by: Herman S Meister

Farm Advisor, U.C. Cooperative Extension, Imperial County

For an explanation of calculations used for the study refer to the attached General Assumptions or call the author, Herman Meister, at the Imperial County Cooperative Extension office, (760)352-9474 or e-mail at hmeister@ucdavis.edu.

The University of California Cooperative Extension in compliance with the Civil Rights Act of 1964. Title IX of the Education Amendments of 1972, and the Rehabilitation Act of 1973 does not discriminate on the basis of race, creed, religion, color, national origins, or mental or physical handicaps in any of its programs or activities, or with respect to any of its employment practices or procedures. The University of California does not discriminate on the basis of age, ancestry, sexual orientation, marital status, citizenship, medical condition (as defined in section 12926 of the California Government Code) or because the individuals are disabled or Vietnam era veterans. Inquiries regarding this policy may be directed to the Personnel Studies and Affirmative Action Manager, Agriculture and Natural Resources, 2120 University Avenue, University of California, Berkeley, California 94720, (510) 644-4270.

University of California and the United States Department of Agriculture cooperating.

#### **FOREWORD**

We wish to thank growers, pest control advisors, chemical applicators and chemical dealers, custom farm operators, fertilizer dealers, seed companies, contract harvesters, equipment companies, and the Imperial County Agricultural Commissioner's office for providing us with the data necessary to compile this circular. Without their cooperation we could not have achieved the accuracy needed for evaluating the cost of production for the field crop industry in Imperial County.

The information presented herein allows one to get a "ballpark" idea of field crop production costs and practices in the Imperial County. Most of the information was collected through verbal communications via office visits and personal phone calls. The information does not reflect the exact values or practices of any one grower, but are rather an average of countywide prevailing costs and practices. Exact costs incurred by individual growers depend upon many variables such as weather, land rent, seed, choice of agrichemicals, location, time of planting, etc. No exact comparison with individual grower practice is possible or intended. The budgets do reflect, however, the prevailing industry trends within the region.

Overhead usually includes secretarial and office expenses, general farm supplies, communications, utilities, farm shop, transportation, moving farm equipment, accountants, insurance, safety training, permits, etc. Eleven to 13% of the total of land preparation, growing costs and land rent was used to estimate overhead. Hourly rates vary with each crop depending on the workman's compensation percentages.

Since all of the inputs used to figure production costs are impossible to document in a single page, we have included extra expense in man-hours or overhead to account for such items as pipe setting, motor grader, water truck, shovel work, bird and rodent control, etc. Whenever possible we have given the costs of these operations per hour listed on the cultural operations page. Some custom operators have indicated that they are instituting a "fuel surcharge" to reflect "spikes" in fuel cost.

Not included in these production costs are expenses resulting from management fees, loans, providing supervision, or return on investments. The crop budgets also do not contain expenses encumbered for road and ditch maintenance, and perimeter weed control. If all the above items were taken into account, the budget may need to be increased by 7-15%.

Where applicable we have used terminology that is commonly used in the agricultural industry. These terms are compiled in a glossary at the end of the circular. We feel that an understanding of these terms will be useful to entry-level growers, bankers, students and visitors.

Herman S Meister, Agronomy Advisor & Senior Editor

Contributors: Eric T. Natwick

Tom A. Turini Khaled M. Bali Juan N. Guerrero

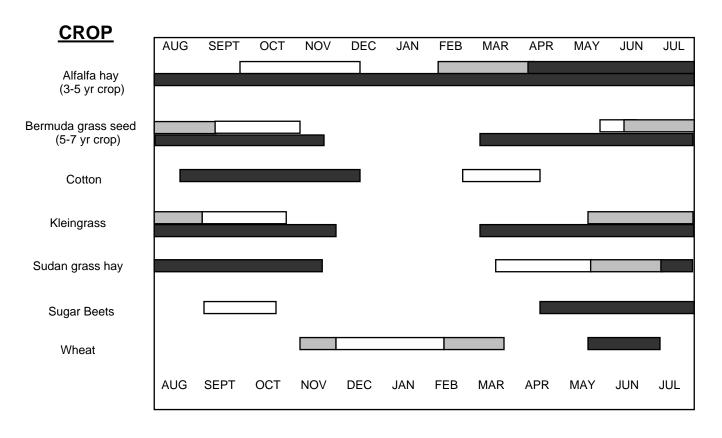
Keith Mayberry, Emeritus

## 2004-2005 Tillage & Harvest Rates IMPERIAL COUNTY

	IMPERIAL		
		Back fill furrow (melons)	9.5
HEAVY TRACTOR WORK & I	LAND		
PREPARATION			
<u>OPERATION</u>	\$/ACRE	Cultivate 80" melon slope beds	
Plow		Center 80" melon beds	
Subsoil 2 <sup>nd</sup> gear	45.00	Re-run 80" melon beds	
Subsoil 3 <sup>rd</sup> gear		Inject fertilizer & furrow out 80" melon bed	
Landplane		Bust out 80" melon beds	12.00
Triplane			
Chisel 15"		HARVEST COSTS-FIELD CRO	PS
Wil-Rich chisel			
Big Ox	25.00		BY UNIT
Slip plow		Windrow alfalfa seed	17.50/acre
Mark/disc borders		Combine alfalfa seed	41.00/acre
Make cross checks (taps)	6.75	Swath bermudagrass	13.75/acre
Break border		Rake bermudagrass	5.50/acre
Stubble disc/with cultipack	22.50/24.50	Swath sudangrass	11.25/acre
Regular disc/with cultipack		Rake sudangrass	6.00/acre
List 30"-12 row/40" 8 row	16.50	Swath alfalfa	8.75/acre
Float	11.50	Rake alfalfa	5.00/acre
Dump (scraper) borders	18.25	Bale (all types of hay- small bale)	
Corrugate	14.00	Haul & stack hay – small bale	
-		Bale (large bale 4X4)	
LIGHT TRACTOR WORK	<b>K</b>	Haul & stack big bale	
Power mulch dry	27.50	Load with hay squeeze	
Power mulch with herbicide		Dig sugar beets2.	
Shape 30" 6-row / 40" 4-row	12.75/12.75	Haul sugar beets2.	
Plant sugar beets & cotton 30"/40"		Combine wheat16.00 per acre $+ 0.60 / cv$	
Plant vegetables		Haul wheat	
Mulch plant wheat		Combine bermudagrass seed 1st time	
Plant alfalfa (corrugated)		Combine bermudagrass seed 2nd time	
Plant alfalfa (beds)		Haul bermudagrass seed (local)	
Plant bermudagrass		Pick Cotton 1 <sup>st</sup> /2 <sup>nd</sup> 03cts/1	
Plant with drill (sudangrass, wheat)		Tick Cotton 1 /205cts/1	.6/33.00/acre
Plant corn slope		MISCELLANEOUS RATES BY THE	HOUR
Cultivate 30"/40" beds 4-row		WINGCELLAN (EOCS MITTES DI TITE	поск
Spike 30"/40" beds 4-row			\$/HR
Spike and furrow out 30"/40" 4-row		Motor grader	4,
Furrow out 30"/40" beds 4-row		Backhoe	
Lilliston 30" 6-row / 40" 4-row		Water truck	
Lilliston 30" 6 row/ 40" 4-row/ herb		Wheel tractor	
Inj fert & fur out 30"/ 40" beds 4-row		Scraper	
Fertilize dry & fur out 30"/40" 4-row		Versatile	
Inject fertilizer flat		D-6	
Broadcast dry fertilizer		D-6 D-8	
Ground spray 30"/40" 8-row		Buck ends of field	
Chop cotton stalks 30"/40"beds			
List 80" melon beds		Pipe setting (2 men) Laser level	
Plant 80" melon slope beds		Work ends (disc out rotobucks)	
riant ou meion stope beds	22.00	work ends (disc out foloducks)	40.00

## FIELD CROPS PLANTING & HARVESTING CALENDAR

IMPERIAL VALLEY, CALIFORNIA

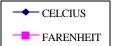


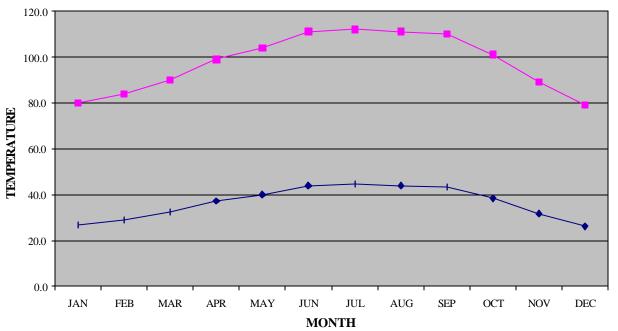
### **MONTH**

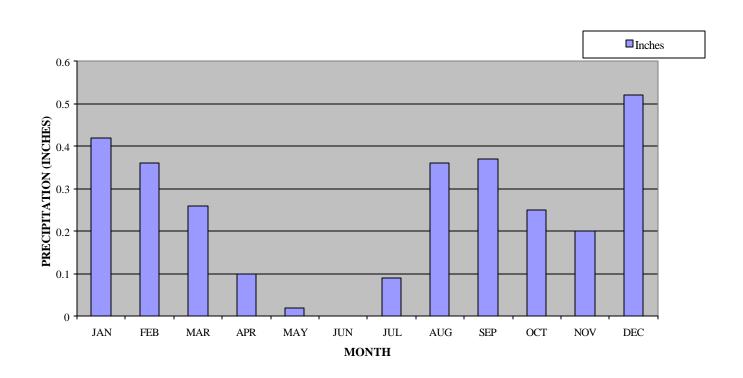
optimum planting period
acceptable planting period
harvesting period

### IMPERIAL COUNTY WEATHER

Imperial Irrigation District 81 year average (1914-1994)







### **IMPERIAL COUNTY BERMUDAGRASS HAY PRODUCTION COSTS 2004-2005**

Mechanical operations at prevailing rates. Hand labor at \$9.45 /hr.(\$6.75 plus SS, unemployment, workman's compensation and fringe benefits)

Yield--10 tons hay (no seed production, hay only) 80 Acre Field

Yield10 tons hay (no seed produc		80 Acre Field		IIIAND:	4000	202=
OPERATION	Prevailing	MATERIALS	0- 1	HAND L		COST
OPERATION	Rate	Type/Amount	Cost	Hours	Dollars	Per Acre
LAND PREPARATION						
Stubble disc	22.50					22.50
Big Ox / ring roller	27.00					27.00
Regular disc / ring roller	15.00					15.00
Fertilize, broadcast	8.00	11-52-0 200lbs	30			38.00
Regular disc / ring roller	15.00					15.00
Laser Level	50.00					50.00
Dump borders	18.25					18.25
Shape borders	6.00					6.00
TOTAL LAND PREPARATIO	N COSTS					191.75
COST OF ESTABLISHMENT						
Plant	13.75	Seed 15 lb @ \$1.50/lb	22.50			36.25
Irrigate 5X	13.73	Water 1.5 ac-ft	24.00	1.5	14.18	38.18
Weed Control 2x ground	12.50	Herbicides	20.00	1.5	14.10	45.00
COST OF ESTABLISHMEN		rierbicides	20.00			119.43
TOTAL COST OF STAND E						311.18
ANNUAL COSTS OF HAY PR	ODUCTION (5-yea	r life)				
Irrigate 16x		Water 6.25 ac-ft	100.00	5	49.61	149.61
Fertilizer, broadcast 4x	8.00	400 lb N (Urea)	136.00			168.00
Fertilize-water-run		100 lb N (anhydrous)	22.00			22.00
Weed control*-ground	12.50	Herbicide	4.50			17.00
TOTAL ANNUAL COSTS						356.61
Land rent-net acres						125.00
Amortization	20 % of t	otal cost of stand establish	ment			62.24
Cost overhead		annual costs, land rent and		n		70.70
TOTAL PREHARVEST COS		armaar coolo, faria forit aria	amortizatio			614.55
	-					
HARVEST COSTS						
Swather 5x	13.75					68.75
Rake 12x	5.50					66.00
Bale 10 tons	0.70 /bale	18 bales/ton				126.00
Haul & Stack 10 tons	0.27 /bale	18 bales/ton				48.60
TOTAL HARVEST COST						309.35
TOTAL ALL COSTS						923.90

<sup>\*</sup>See text for weed control comments

PROJECTED NET GAIN (PER ACRE)

Yield <sup>=</sup>			Price/ton (	\$)		= Breakeven
(tons/ac)	70	80	90	100	110	(\$/ton)
8	-329	-249	-169	-89	-9	111.12
9	-276	-186	-96	-6	84	100.72
10	-224	-124	-24	76	176	92.39
11	-171	-61	49	159	269	85.58
12	-119	1	121	241	361	79.90





### IMPERIAL COUNTY BERMUDAGRASS SEED/HAY CULTURE 2004-2005

**Bermudagrass Seed** 

Annual acreage, yield, and value of bermudagrass seed in

Year	Acres	Yield/Acre (lbs. hulled)	Value/Acre
2003	25,089	327	\$517
2002	35,244	514	\$754
2001	27,153	347	\$520
2000	29,383	424	\$628
1999	23,488	457	\$591

(Source: I.C. Agricultural Commissioner's Reports)

**Bermudagrass Hay** 

Annual acreage, yield, and value of bermudagrass seed in Imperial County, CA for five consecutive years

Year	Acres	Yield/Acre (Tons)	Value/Acre
2003	64,675	5.32	\$423
2002	62,373	5.72	\$408
2001	53,773	5.43	\$411
2000	42,059	5.59	\$417
1999	31,731	4.84	\$364

(Source: I.C. Agricultural Commissioner's Reports)

**GENERAL:** Crop budgets are presented for "bermudagrass hay production" and "seed/hay production". The harvesting costs presented here could be adjusted for seed/seed, seed/hay/seed, seed/pasture, or other possible harvest regimes.

**STAND ESTABLISHMENT:** A uniform seedbed is prerequisite to obtaining a good stand. High spots in the field may cause uneven irrigation, resulting in poor stands. Laser leveling the field before planting will ensure more uniform irrigation and help prevent scalding. The cost of laser leveling varies from field to field based upon an hourly rate for equipment. The hourly rate normally translates to \$45-50 per acre. If laser leveling is not used, then landplane and dump borders are often used to make a level seed bed.





**PLANTING DATE:** Late August and September is the preferred time for establishing new plantings. However, bermudagrass will germinate anytime during the summer.

**SEEDING RATES:** Plant 15-20 pounds of seed per acre on corrugations or on flat ground. Higher seed rates are needed on saline soils.

**VARIETIES:** The majority of the bermudagrass acreage is planted with the variety "Common." Many other varieties are becoming available such as Sahara, Sonestar, KF194, Sunstar, Savannah, Jackpot, Southern Star, and Sun Devil II.

**IRRIGATION:** Sprinkler irrigation is used by many growers for stand establishment (approximate cost per acre is \$150-165). Other growers prefer flood irrigation. It may take 3 to 5 surface irrigations to establish a stand. During the season, 14 to 16 irrigations may be needed to produce the crop. Three irrigations will generally produce a crop between cuttings; four irrigations will increase yield but decrease quality.

**FERTILIZATION:** The amount of fertilizer needed depends upon the intended use of the bermudagrass crop. Fields producing hay exclusively may receive as much as 500-600 pounds of nitrogen per acre for the growing season. Fields used for a seed/hay combination will require 150-200 lbs. less nitrogen for the season. Urea, UAN32, and anhydrous ammonia are the types of nitrogen fertilizer commonly applied. Some growers add phosphorus to their fertilizer program if soil tests show that levels of soluble phosphorus are lower than 10 parts per million.

**PEST CONTROL:** Bermudagrass grown for seed occasionally has pest problems. Cutworm, spider mites, mealy bugs, and fulgorids should be monitored as they may cause damage to spring and fall seed crops. Grass whiteflies and the fulgorid (*Toya propingua*) can cause extensive damage in the fall by contaminating seed heads with honeydew. The plant bug (*Trigenotylus tenuis*) can cause stunting, delayed flowering, and reduced yield.

Rust (*Puccinia cynodontis*) is common in fields with dense growth and is sometimes severe enough to merit control with fungicides. The needle nematode (*Longidorus africanus*) and the root knot nematode (*Meloidogyne* spp.) are occasional pests, but control is not economically feasible.

**WEED CONTROL:** Most weed control efforts are aimed at the stand establishment phase. Some herbicides are available for broadleaf weed control, but none are effective for selectively controlling other grasses from bermudagrass during this time. Pre-irrigating fields will reduce weed populations. Once the bermudagrass is established, weeds are seldom a problem due to the competitive nature of a healthy stand (except in the wintertime). Some broadleaf weeds and wild oats are problems in the wintertime. Consult your PCA or your local Weed Science Farm Advisor for suggestions.

**HARVESTING:** Bermudagrass seed is harvested once during the late spring or early summer. The field may be harvested again for seed as a late fall crop. However, some fields may be harvested for summer hay depending on market demand and prices.

The spring seed crop is cut with a rotary mower, combine-harvested once, and re-thrashed to maximize seed production. The soil should not be allowed to dry extensively while making the spring seed crop or it will be difficult to get the stand to grow out of a dormant condition caused by water stress.

The values presented in the crop budget are based upon thrasher run seed. This seed is then cleaned to produce unhulled seed or further processed to hulled seed to meet market demands. While there is a wide variation in clean out (high purity seed), a "ball park" average may be 50 percent clean, unhulled seed from thrasher run (field run).

If a fall seed crop is made, the crop is often thrashed only once while the seed crop is standing. Frost normally takes care of desiccation of the stand for harvest. Generally, there is no re-run thrashing of the field, as it is not economical.

**BERMUDAGRASS HAY PRODUCTION ONLY:** Most of the cultural practices for producing hay only are similar to those for seed/hay production. However, for hay production, the crop should be maintained in a lush, vegetative growing condition by applying ample nitrogen and maintaining regular irrigations. Five to six cuttings a year can be expected depending on age of the stand and cultural practices. Bermudagrass for export should not be allowed to grow too rank or the lower stems will have more bleach due to lack of sunlight.





### GLOSSARY

- **10% Bloom** stage of growth in alfalfa when 10% of the stems are flowering.
- **Bale or Baling** Compacting dried alfalfa or grass into a compact package usually weighing 100-120 lbs.
- **Bed** Mounded soil that is shaped and used for planting; beds are separated by furrows.
- Berry see kernel
- **Big Ox**® A chisel with 7 shanks used to rip soil 18-24 inches deep.
- **Blacken the beds** To thoroughly wet/darken a bed with irrigation water applied in furrows.
- Black point Darkened, sometimes shriveled embryo end of wheat seed; caused by several fungi including *Alternaria, Fusarium*, and *Helminthosporium*; also called kernel smudge.
- **Bleach** Loss of green color in hay due to sun exposure.
- **Boot stage** Stage of wheat development when the sheath surrounding the inflorescence expands.
- **Break borders** To tear down flat flood borders or flat crop borders.
- Broadcast To spread seed on the soil surface.

  Buck ends of field The remaking of beds at the end of a field in order to channel when beds at the end of a field are destroyed due to insufficient turn around space for farm equipment.
- **Chisel** A tractor-mounted, knifelike implement used to rip soil 15-20 inches deep.
- Corrugation Ridges made in soil to control the flow of water down a field (mini-beds).

  Name stems from the resemblance to corrugated sheet metal.
- **Crimping** Mechanical operation used to crush stems of hay for better curing.
- **Cross checks** Small dikes at perpendicular angles to borders used for water diversion into a field; also called taps.
- **Cultipacker** A farm implement used to break up clods of soil; consists of groups of knobbed metal rings stacked together; also called a ringroller.
- **Cultivate** To work beds after planting in order to control weeds, loosen soil, and allow for application of fertilizer
- Custom rate The value assigned to a cultural operation by farmers or contractors for cost accounting; normally includes the cost of the operator.
- **Cwt of CWT** One hundred pounds

- Damping-off A fungal disease of seedlings

  Dough stage Stage of wheat kernel development,

  when kernels are mature, but not hardened.
- **Dormant varieties** Alfalfa varieties which do not produce much growth in cold weather.
- **Drill** Type of planter used for cereals.
- **Dump borders** See scraper borders
- **Eagle beak** Type of planter shoe shaped like an eagle's beak used in mulch planting crops such as wheat.
- **Float** A large, wooden frame pulled with a tractor for rough leveling of the soil surface.
- **Flood irrigation** A method of irrigation where water is applied a field by gravity; the water is channeled by earth borders that are usually 70-200 feet apart.
- Full bloom Alfalfa blooming at maximum potential.
  Furrow irrigation A method of irrigation where
  water is applied to fields by gravity flow,
  down furrows; the water enters the bed by
  capillary action.
- **Furrow out** The movement of soil from furrows to beds by tractor-mounted shovels; removes impediments to irrigation water.
- **Grated pipe** Large diameter pipes used to deliver low pressure water to each furrow; used to keep head end of field dry for cultivation or harvesting.
- **Green chop** Alfalfa that is cut green and dehydrated for making alfalfa pellets.
- **Ground spray** The application of an agrichemical by a tractor-mounted sprayer.
- **Inject fertilizer** The application of liquid of liquid fertilizer in the top or sides of a bed.
- **Irrigate up** To irrigate a crop to emergence.
- Kernel smudge See black point.
- **Landplane** A large, tractor-pulled land leveling machine.
- **Laser level** A land surface leveler that uses a laser guiding device to maintain an accurate grade.
- **Layby** To apply an herbicide or other agrichemical at the last opportunity to enter a field with a tractor prior to harvest.
- **Lilliston** A rolling cultivator with curved tines which uses ground speed to assist in working up the soil surface in order to destroy weeds.
- **Listing** Throwing soil into a mound to make beds.
- **Lodge** Cereals falling over due to the weight of the seed and lack of stem strength.
- **Motor grader** A large grader normally used to cut tail ditches for draining off excess surface water.

- **Mulch plant** Planting seed into moist soil; no additional irrigation needed to germinate crop.
- **Noncruciferous** Any crop other than members of the cabbage family (e.g., broccoli, brussell sprouts, cauliflower, etc.)
- Nondeterminant Describes a plant's growth habit; plant size is not determined and may increase (within limits) as long as proper growth conditions exist.
- **Off types** Plant types whose characteristics differ from those of the true variety.
- **Pipe setting** Installing 2-inch plastic tubes through a soil berm with a hydraulic ram; the pipes are used to control the flow of irrigation water.
- **Pinch wheel** Type of sugar beet harvester which grasps the beet leaves by pinching.
- **Planting to stand** Planting the same number of seeds as the desired number of plants in a field.
- **Plow** To mix soil by inversion.
- **Power mulch** A tractor-mounted, power rototiller.
- **Pull borders** To make flood berms used to channel the flow of surface applied water.
- Punching pipe see pipe setting.
- **Raking** Rolling hay to a windrow in order to dry, or combining windrows.
- Random flow planter A non-precision planter; seed drop is regulated by agitating the seed in a hopper over a hole; planting rate depends upon hole size and tractor speed.
- Rank growth Excessive growth.
- **Roll beds** To roll a large, metal roller over the tops of beds in order to firm them prior to thinning.
- Rototill To mechanically mix soil.
- **Row** A line of plants or a bed with a single line of plants.
- Scald Death of plants due to excessive soil moisture during period of high temperature causing lack of oxygen to the plant roots; e.g., alfalfa, bermuda grass, and sudan grass.
- **Scraper borders** Method of making borders without leaving low spots in soil within the area to be planted; helps to prevent water puddling thus preventing scald and root diseases.
- **Seed line** A line down a bed in which seeds are planted.
- **Semolina flour** Flour made from Durum wheat and used to make pasta.
- **Shatter** Loss of grain from the seed heads prior to harvest, often caused by wind or moisture.
- **Sidedress** To place pesticides or fertilizers in a band next to a row of plants.
- **Slip plow** An implement pulled by a caterpillar and used to make deep cuts into the soil whereby soil from below is carried upward into the cut; used to improve drainage.
- **Solitary bees** Type of bee used for pollination which lives alone, not in colonies.
- **Spike** The running of tractor-mounted shanks into the soil or beds to improve aeration and drainage.

- **Spike wheel** Type of sugar beet harvester using long metal spikes to penetrate the beets and hold them while lifting them out of the ground.
- Stand The density of plants in a field after emergence.
- **Stubble disc** An implement used to chop crop residue and incorporate it into the soil; the blades are scalloped unlike a standard disc..
- **Subbing** Irrigation method where water is applied to a field in furrows and allowed to travel across beds by capillary action.
- Subsoil The pulling of large, hard-faced shanks through the soil up to 42 inches deep; used to shatter soil layers and improve drainage, and leach salts
- **Top crop** Cotton bolls set at the top of the plant; the late crop.
- **Triplane** A smaller, three-wheeled version of a *landplane*.
- **Versatile** A large 4-wheel drive tractor used to pull discs and other implements.
- Water back Irrigate again, often after sprinkling. Water fun An application of an agrichemical in irrigation water (i.e., furrow irrigation).
- Wil-rich chisel plow An implement used to work wet or moist soils prior to making beds.
- **Windrow** Forage cut from the plants and raked into a single line for curing and baling.
- Work ends Miscellaneous field operations including use of a motor grader to cut a tail ditch for irrigation drain water; or bucking ends and pipe punching.
- **Yellowberry** wheat kernels that are yellow rather than the normal opaque; usually the result of insufficient, nitrogen fertilization.